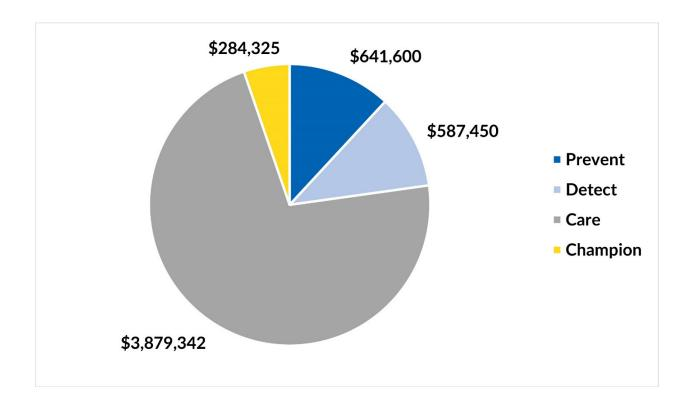


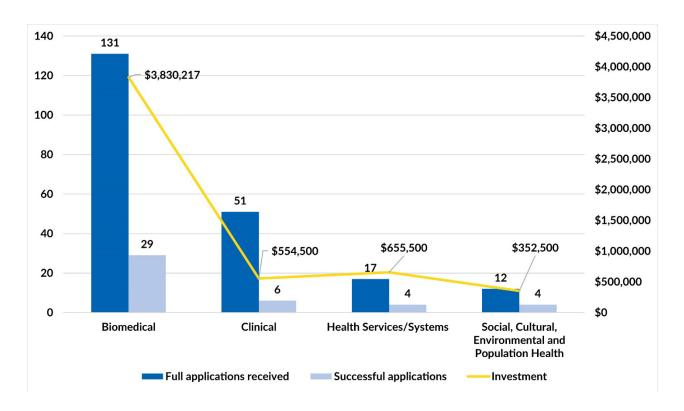
Investment by goal



Research Goal	Investment
Prevent	\$641,600
Detect	\$587,450
Care	\$3,879,342
Champion	\$284,325
Total	\$5,392,717



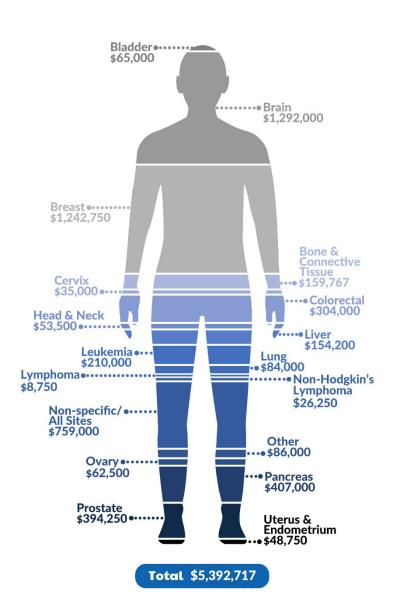
Investment by research area



Research area	Full applications received	Successful applications (percent of total applications)	Percent of total successful applications	Investment
Biomedical	131	29 (22%)	68%	\$3,830,217
Clinical	51	6 (12%)	14%	\$554,500
Health Services/Systems	17	4 (24%)	9%	\$655,500
Social, Cultural, Environmental and Population Health	12	4 (33%)	9%	\$352,500



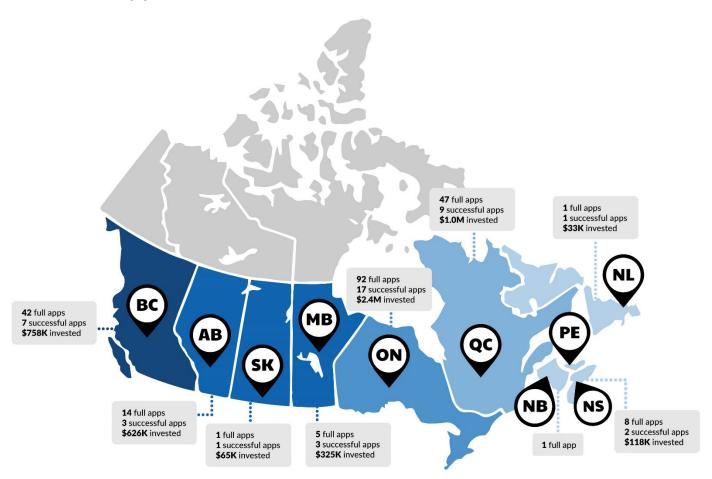
Investment by cancer site



Investment
\$65,000
\$1,292,000
\$1,242,750
\$159,767
\$35,000
\$304,000
\$53,500
\$154,200
\$210,000
\$84,000
\$8,750
\$26,250
\$759,000
\$86,000
\$62,500
\$407,000
\$394,250
\$48,750
\$5,392,717



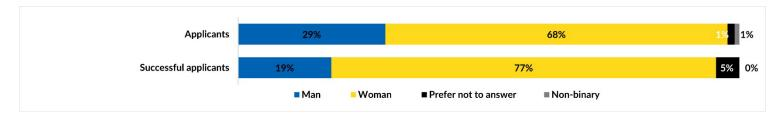
Results by province



Province	Full applications received	Successful applications (percent of total applications)	Percent of total successful applications	Investment
Alberta	14	3 (21%)	7%	\$626,000
British Columbia	42	7 (17%)	16%	\$758,000
Manitoba	5	3 (60%)	7%	\$325,000
New Brunswick	1	0 (0%)	0%	\$0
Newfoundland and Labrador	1	1 (100%)	2%	\$32,500
Nova Scotia	8	2 (25%)	5%	\$117,500
Ontario	92	17 (18%)	40%	\$2,438,500
Quebec	47	9 (19%)	21%	\$1,030,217
Saskatchewan	1	1 (100%)	2%	\$65,000



Results by gender identity

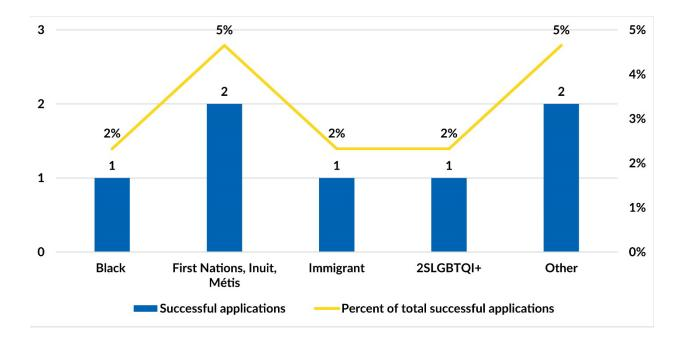


Gender	Full applications received	Successful applications (percent of total applications)	Percent of total successful applications
Man	62	8 (13%)	19%
Woman	144	33 (23%)	77%
Prefer not to answer	3	2 (67%)	5%
Non-binary	2	0 (0%)	0%

Man includes transgender. Woman includes transgender.



Projects relevant to underserved populations



Underserved populations	Successful applications	Percent of total successful applications
Black	1	2%
First Nations, Inuit, Métis	2	5%
Immigrant	1	2%
2SLGBTQI+	1	2%
Other	2	5%

Count is inclusive of grants that specifically work with underserved populations only. More than one underserved population can apply for any individual application. The 'Other' category includes but is not limited to adults aged 65+, and individuals living in remote, rural and lower income communities.