

## CCS/CIHR CANCER SURVIVORSHIP TEAM GRANTS APPLICATION GUIDE CSTG-19

Canadian Cancer Society

July 24, 2019 Version 3 Please note the following important points:

- Applicants invited to present a full proposal are required to submit a CIHR abbreviated application using <u>ResearchNet</u> due by the application deadline.
- There is a limit of one application per nominated PI or Co-PI in this competition.
- At least one PI/Co-PI/Co-Applicant must be an early career researcher.
- PIs/Co-PIs/Co-Applicants must be drawn from at least 3 different regions of Canada (Atlantic Provinces, Central Canada, Prairie Provinces, West Coast, and Northern Territories).
- There must not be substantive overlap (more than 50%) with any pending application (including those at the abstract or Letter of Intent submission stage) to any other CCS Research program as of this competition due date. Duplicate applications will not be accepted. The onus is on the applicant to indicate the extent (or absence) of overlap.

\*\* A guidance document for engaging Survivors/Caregivers participants is available on the <u>CCS Research website</u>.

# CCS/CIHR Cancer Survivorship Team Grants application guide

#### Four easy steps

- 1. Create your application
- 2. Create access to your application for signing authorities
- 3. Complete your application
- 4. <u>Submit your application</u>

#### Troubleshooting

- Host institution field is empty or incorrect, and lookup button does not work
- Delete an application
- Budget error during validation

#### Additional information

- Appendix A: Understanding the application interface
- Appendix B: Assign Co-Applicants access to your application
- <u>Appendix C: Update your profile</u>



#### Step 1: Create your application

- 1. Log in to EGrAMS to access the home screen/Application workbench.
- 2. Click the **CCS/CIHR Cancer Survivorship Team Grants 2019** program under the Funding opportunities section on the left.
- 3. The Project ID will default to CSTG-19 (the Grant Program code).
- 4. Enter the full project title into the **Title** field.
  - The **Research Institute** field will be auto-populated with your Host Institution once you click in the field. Use the <u>u</u> button to select a different institution if necessary.

#### **Troubleshooting tip: empty Host Institution field**

The **Host Institution** field is auto-populated from information provided in your user profile. If this field is blank, you will need to go back to your profile and add you Host Institution there.

• Application	Workbench	1			
Programs you' Program name Programs with Ap Programs with Su Programs with Ap	Dear plications in pro bmitted applicati	dline ogress (0) ions (0)	•	Application workbench       Implication         Program       TRV13-1         TRV13-1       Travel Awards 1 - 2013         Deadline       01/15/2013         Dr Joe Test       Applications	Getting Started Getting Getting FAQ Workbench
			-	Sel. Project ID Title Institution Save Stat	us Delete Errors App.
Funding oppor Program name Knowledge to Action	n Grants - 2	Deadline Dec 17, 2012			Program Synopsis Program Notes Documents
Travel Awards 1 - 2 Innovation Grants 2 Impact Grants - LO Your profile	2 - 2013	Jan 15, 2013 Feb 15, 2013 Mar 25, 2013	- -	NOTE : No sign-off is required at this stage (2) If the Research I different from your Institution, use the	Host
Dr Joe Test Designation : Host Institution : Phone : E-mail : Last updated :	Associate Profes Canadian Cancer (804) 555-5555 joe.test@egrams 11/13/2012 12:57	r Society	_	select the appropri from the lookup bo	ate institution

5. Click the 🞽 button.



#### Step 2: Add signing authorities

All applications require sign-off by the Head of the Department and by the executive signing authority from the Principal Investigator's institution. If funds are distributed by a separate institution, sign-off is also required from the executive signing authority for the finance institution.

#### **NOTE: Researchers who are Department Heads**

If the research is being conducted by a Department Head, applications must be authorized by the **Dean of the Department** instead. Their approval must be completed in order to submit the application.

Providing the name and email contact information of your signing authorities will allow the system to generate an automated email containing a link to the page of your application where they can acknowledge their agreement. The system will send the email when you click the **Notify** box (step 2).

#### Best practice tip: create a PDF of your application

Note that depending on your institution's policy regarding signing authorities, your Department Head or Dean may require you to provide them with a PDF of your completed application for their review before they indicate their approval. You can generate a PDF of your application at any time by going to the **Application workbench** and clicking:



- 1. From the Application workbench, ensure that CCS/CIHR Cancer Survivorship Team Grants 2019 is selected.
  - if not selected, click the program name on the left under Programs with Applications in progress
- Complete the forms under the Signatories and references section, providing the titles, names, institutions and email addresses of your Head of Department/Dean, Executive Authority – Research Host and (if applicable) Executive Authority – Finance Host signatories:



#### STEP 2: ADD SIGNING AUTHORITIES

Application	Workbench														
Programs you'	ve applied to (3)	į	)	App	lication	workbench	i) 🛄								
Program name	Deadlin	ne 🔄		Prog			CS/CIHR Cance	r Survivorship	Team Gra	nts – 2019			9		
Programs with Ap	plications in progress (2	2)		Dead	lline	09/10/201	9 05:00 PM E	astern Time	(US & Car	ada)			Getting Started	FAC	Exit Workbench
Knowledge to Action	Grants - 2 Dec 1	7, 2012		Dr Jo	be Test										
Travel Awards 1 - 2	013 Jan 15	5, 2013		Арр	lication	s 🔍									
Programs with Su	bmitted applications (1)			Sel.	Project ID	) Title		In	stitution			Save St	.u. D	elete Erro	ors App. 🔶
Innovation Grants 2	- 2013				CSTG-19	9					Ē		P-F - P		۲
Programs with Ap	plication history (0)														
		-	1												-
Funding oppor	tunities (2)	į	- /					B	7		1	1		0	5
Program name	Deadlin	ne 🔺				Edit	Validate	Preview		Submit	Partic		Program	Program	Show
Impact Grants - LO	- 2014 Mar 2	5, 2013							//		Permis	sions	Synopsis	Notes	Documents
Career Developmen	t Awards in P Apr 0	1, 2013		Sign	atories	and referen	ices 🔍								
				Sel.	Title	First Name	Last Name	Institution	Ema	uil 🛛	+Info.	Notify Sav	e Remind	Status	Delete 📤
		-		Head	d of Depa	rtment / Dear	1	/ /							
Your profile					Dr 🔻	Jane	Doe 🗡	University o	f ⊡ jane	.doe@egra	-	V 🛃			
Dr Joe Test		2		Ever	utive Au	thority - Rese	arch Host						1		-
						John	Doe	University o	f l I I liaba	.doe@eqra					
	Associate Professor	Edit					1	University o		uvelæegra					
Host Institution :	Canadian Cancer Society	/		Exec	utive Au	thority - Finar	nce Host								
	(604) 555-5555				-										
	joe.test@egrams.com 11/14/2012 11:39:37 AM			* Reg	uired	1			Notification	Click on th	e Notif	v checkbox,	then Save	to notify t	his nerson
Last updated :	11/14/2012 11:39:37 AM			- Key	uicu				EMail	Click off th					this person.

3. Click the <u>under the +Info heading and complete the Reference</u> Additional Info window for Department, Position/Title and Phone:

Funding opport	tunities (4)		•	6	1	Reference Add	litional Info			27		0	5
Program name		Deadline				Name: Ja	ane Doe		Submit	Participant	Program	Program	Show
Knowledge to Action	Grants - 2	Dec 17, 2012								Permissions	Synopsis	Notes	Documents
Innovation Grants 2	- 2013	Feb 15, 2013			Si	Relationship to							
Impact Grants - LO	- 2014	Mar 25, 2013	Ш		S	you : Department :	Biochemistry		imail	+Info. Notify	Save Remind	Status	Delete 血
Career Developmen	t Awards in P	Apr 01, 2013	•		R	Position/Title :	Head of Department	4		_			
Your profile					*[	Phone :	(604)555-5555	<b>4</b>	ane.doc@eg	m 💮 🔽 🗌	2		
Dr Joe Test			2		Ч	Notify Date :							
		_											
Designation :	Associate Profes	ssor E	dit					V OK Close					
Host Institution :	Canadian Cance	er Society							_				

4. **IMPORTANT:** Ensure that the **Notify** checkbox is checked.

Sel.	Title	First Name	Last Name	Institution	Email	+Info.	Notify	Save
Res	earch Suj	pervisor / Men	itor					
* <b>V</b>	Dr 🔻	Jane	Doe	University of I	jane.doe@egra			Z

- The email will contain a unique URL that will grant access to the relevant section of your application for each contact.

#### NOTE: Automated email delivery to your signing authorities

The email notification is sent out as soon as you click the button to save your entry into the system. If you are not ready to notify this person, make sure that the **Notify** option is unchecked. When you are ready to notify them, follow these steps:

- 1. Return to the **Application workbench** screen.
- 2. Click the **Notify** button.
- 3. Click 🛃



- 5. Click 🞽 to save your entry.
  - An email containing a unique URL for access to the signing authority sections of your application will be sent out to your contacts immediately.

#### Best practice tip: monitoring status / sending reminders

Check to see if your contacts have completed the signing authority sections of your application by following these steps:

- 1. Return to the Application workbench screen.
- 2. Check the **Status** column. (It will display either "Pending", "Work In Progress" or "Complete".)

First Name	Last Name	Institution	Email	Notify	Status	Remind	+info.
Jane	Doe		jane.doe@hotmail.	com 🗹	Pending	00	
			Check	the Stat	tus		
			CHECK		us		

#### Send a reminder email

If you are concerned that any of your contacts have not yet completed his or her portion of your application, you can re-send the email notification just by clicking on the total button).

First Name	Last Name	Institution	Email	Notify	Status	Remind	+info.
Jane	Doe		jane.doe@hotmail.com	) 💌	Pending		
						1	
			Click to re-send	e-ma	il notif	icatio	n
			Click to re-send	e-ma	il notif	icatio	n



#### Step 2: Complete your application

#### I. Access the application

- 1. Ensure that CCS/CIHR Cancer Survivorship Team Grants 2019 is selected in the workbench.
  - if not selected, click the program name on the left under Programs with Applications in progress
- 2. Click the button to access the application:

+ Application Workbench	1							
Programs you've applied to ( Program name Dear Programs with Applications in pro Programs with Submitted applicati Programs with Application history	dline ogress (0) ions (0)	0	Application workbench 🧼 🏴 Program CSTG-19 CCS/CIHR Cancer Survivors Deadline 09/10/2019 05:00 PM Eastern Tir Dr Joe Test Applications 🌾			Gettir Starte	rag FAQ	Exit Workbenct
	[	•	Sel. Project ID Title	Institution	Save	Status APP - W	Delete Erro	ors App.
Funding opportunities (5) Program name		₽ •		7	27		0	
Knowledge to Action Grants - 2	Dec 17, 2012		Edit Validate Preview	Print Submit	Participant Permissions	Program Synopsis	Program Notes	Show Documents
Travel Awards 1 - 2013 Innovation Grants 2 - 2013	Jan 15, 2013 Feb 15, 2013		Signatories and references 🕠					

3. Click on the background tab to begin.

#### II. Enter details of your application

#### In-depth information: understanding the application interface

For assistance with the application interface (how to navigate through the application, interpret help files and instructions, save/validate your content, upload and attach supporting documentation, etc.) consult <u>Appendix A:</u> <u>Understanding the application interface.</u>

Note: As part of the Abstract registration, the Background, Public Summary, Abstract, Review Panel and Tracking sections have already been completed. Changes can be made to these sections.

#### **NOTE: format for document attachments**

All document attachments (e.g. CVs, figures, tables and charts, etc.) **must be submitted in PDF format, and must not exceed 5 MB** in size. The system will reject documents that do not meet these standards.



#### **NOTE:** abbreviated instructions within application

Abbreviated instructions for completion of each page of the application are provided within the application itself. Click '**Show Instructions**' to access them.

These are not meant to be comprehensive – please use the Application Guide to ensure your application is completed correctly:

Index Backgroun	d Applicant info Certificates Public summary Abstract Proposal Budget () 🕑 🗶 Close
🛢 Save) 🛢 Save 🔸	Validate Errors FOF
1. Applicant information	n Show Instructions
a. Applicant Name	Instructions
b. Institution	Your User Profile information appears below however this section should indicate where the research
c. Department	described within this proposal will take place (change as necessary). NOTE: Your User Profile is always Click to show
d. *Address 1	considered your current mailing address. The address listed here will be used to advise you of the outcome of this competition only.
e. Address 2	instructions.
f. Address 3	
g. Address 4	
h. *Country:	
i. *City	
j. *Phone	
k. *E-Mail Address	Close
I. *Designation	Close



#### III. Quick links to page-by-page instructions

#### Background

1 Applicant information 2 Project information 3 Participants

#### **Applicant Info**

<u>4 Principal Investigator CV</u> <u>5 Application and career stage</u> <u>6 Biographical information</u>

#### Certificates

7a Biohazard / Biosafety, 7b Animal Care, 7c Ethics, 7d Human samples 8 Human embryonic stem cells involvement

#### Public Summary (items 9-13)

#### Abstract

14 Scientific abstract

15 Non-confidential abstract

16 Keywords/technical terms

17 Impact statement

#### Proposal

<u>18 Abstract changes</u>
<u>19 Table of contents</u>
<u>20 Proposal</u>
<u>21 Knowledge translation and mobilization strategy</u>
<u>22 Research team contributions</u>
<u>23 Tables, graphs, charts and associated legends</u>
<u>24 List of references</u>
<u>25 Appendices</u>
<u>26 Disclosure of commercial or conflict of interest related to this application</u>

#### **Budget**

Supplies and expenses Salaries and wages Permanent equipment

#### **Other Funding**

Panel

#### Tracking

34a Research focus34b Research subject34c Cancer site relevance34d Common Scientific Outline (CSO)



#### **Release**

#### **Executive Signing Authorities**

<u>36 Head of Department / Dean confirmation</u> <u>37 Executive authority for the host research institution</u> <u>38 Executive authority for the host finance institution</u>

Post submission publications



Background 1. Applicant Information

The contents of this page will be pre-populated from your user profile.

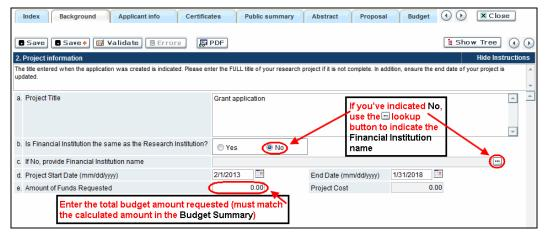


**Project title:** The title entered when the application was created is indicated. Please enter the full title to your research project if it is not complete.

**Financial Institution:** If the institution responsible for administering grant funds is different from the institution hosting your research, use the <u>...</u> button to locate the financial institution.

**Project date:** The start and end dates must match the program funding period of December 1 to November 30.

Amount of funds requested: This figure must match the total calculated budget for your application. (The total calculated budget is viewable on **Budget Summary** page within the Budget section.) Note that the maximum request allowable for this competition is \$2,500,000 over a five-year period.



**Grant category:** Nominated Principal Investigators who have less than five (5) years of experience as an independent investigator are asked to select New Investigator as the grant category. This information is used for statistical purposes only.

**Language:** Complete the entire application in one language only. Note for applications submitted in French - all review panels are conducted in English. French language reviewers will be secured as required. It should be noted that securing appropriate reviewers to address language and scientific content can be difficult. Those submitting in French are therefore required to provide the names of at least 5 impartial reviewers who are able to review in French and who have the necessary expertise to critically evaluate the application.



Background 3. Participants

\*\*NEW to this competition: Please add any Collaborator and their details as required. A letter of support must be provided for each collaborator.

Note that the participants you submitted as part of the Abstract registration will appear. Any significant changes to the applicant team after the Abstract Registration deadline should be communicated to CCS (<u>research@cancer.ca</u>) <u>as soon as they are known</u>. CVs must now be provided for each participant (excluding the Financial Officer and Collaborators).

**EGrAMS Login:** Use the <u>button</u> to locate the user profiles of your colleagues. The form will be auto-populated from the data supplied in their user profile. If they are not in the system, you can type the required information into the form manually.

**Searching for users in the system:** In the lookup box, enter the full, correct email address associated with the participant's system profile:



Provide full addresses, including department name/affiliation for each participant to ensure proper identification of conflicts of interest during the peer review process.

#### **Co-Principal Investigators and Co-Applicants**

Co-Principal Investigators and Co-Applicants are researchers who may or may not have a formal affiliation with the Host Institution, but will take responsibility for particular administrative and scientific aspects of the research project. These categories can include Adjunct Professors or Status only appointments. These roles **do not include** graduate students, postdoctoral fellows, research associates, technical support staff, or investigators based outside of Canada. These individuals are **not eligible to receive salary support from a grant**.

#### **Additional Authors**

Additional Authors are individuals who will make substantial intellectual contributions to the research projects or who have contributed to the drafting of the application itself, but



who are not eligible to be included as Co-Principal Investigators or Co-Applicants. Students, postdoctoral fellows, research associates, lay contributors and investigators based outside of Canada should be included in this category. Students, postdoctoral fellows and research assistants are eligible to receive salary support from a grant. Investigators based outside of Canada or others that you do not wish to name on the grant can be included as collaborators.

#### Survivor/Caregiver

Survivor/caregiver participants are defined as individuals who have been affected by cancer. This category may include anyone who has been diagnosed with cancer, or someone who provides physical and emotional care to someone with cancer, but not in a professional or vocational role. Survivor/Caregivers are eligible to receive financial remuneration from the grant for their participation. Please select "Other" in the designation field, or as appropriate.

#### Collaborators

Collaborators include any additional individuals who will be involved in the grant who are not eligible to be named in any of the above roles. Collaborators do not need to submit a CV, but are required to submit a letter of collaboration.

#### **Financial Officer**

Provide the name and email address of your institution's Financial Officer who would be responsible for the administration of this research grant and to whom all correspondence about the accounting should be sent. Once the name is entered, the mailing address will auto-populate. (Note that this is a mandatory requirement; all applications must include a Financial Officer entered as a Participant.)

#### Attach CV or Collaborator Letter (Collaborators only)

Use the **Browse** button next to item (m) on the page to attach a curriculum vitae (CV) or a collaborator letter (for collaborators only) for all participants (excluding the Financial Officer). All research participants (Principal Investigator, Co-PI, Co-Applicant and Additional Author roles) must use the same format and naming convention for their CVs as outlined in Section 4 for the Principal Investigator.

#### For Survivor/Caregiver participants, CVs must include:

- i. personal statement
- ii. positions and honours (including employment, education/training, awards, affiliations, etc.)
- iii. contributions to advocacy and/or research (including publications, where applicable)
- iv. other (any other information considered pertinent to the application)

Note that Survivor/Caregiver participants are also requested to submit a letter including the following information (this should be appended to the CV document and uploaded as a single PDF to the participant's profile):

- A brief description of the project, as they understand it
- Why the research being proposed is of interest to them



• What their role to date has been, and what they anticipate their role going forward will be as participants on the project

**Naming convention:** Note that the file name will auto populate the Attachment Title, please use the following format: [lastname\_firstname-CV].

#### How to add multiple participants

After you've completed the form for the first participant on your team, click the save and continue arrow to create a blank form for the next participant. Add as many participants as necessary. When you've completed the process, click the forward arrow twice to move to the next page of the application.

Index Background	Applicant Info	Certificates	Lay S	ummary A	bstract	0	X Close
Save Save V	alidate 🗏 Error:	s 🔛 PDF					• •
3. Participants	Click the S	ave and mo					Instructions
Enter Co-Principal, Co-Applicant and feature and enter their e-mail addres appears in their user profile.	forward bu another pa	tton to add rticipant		vil be auto-popu			rmation as t
Contact Type							
a. EGrAMS Login						_	
b. "Name		Use the 💀	• but	tton to loo	cate		
c. Department		participar	nts w	ho have a	already	/	
d. Institution		registered	d in t	he systen	n		
e. Address I		·		Address II			
f. Address III				Country			
g. City		Province	-	Postal Code			
h. Telephone		Ext.		Fax			
i. E-mail Address							
j. Designation / Title				Attach a	CV fo	r each p	articipant
k. Curriculum Vitae (CV)		Browse	$\succ$	- (except			

I	ndex Background	Applican	t info Certi	ficates	Public summary	Abstract	Proposal	Budget		× Close
	Save 🖪 Save 🔶 🧃 '	Validate	Errors	PDF	-				E Sho	w Tree
3.	Participants									Show Instructions
Co	ntact Type	POL	Collaborator							
a.	EGrAMS Login									
b.	*Title:		Mr O Ms O Prof							
c.	*Name									
d.	*Institution									
e.	Department									
f.	*Address 1					Address 2				
g.	Address 3					Address 4				
h.	*Country	CA	😶 Canada							
i.	*City			Province		*Postal Code				
j.	*Phone			Ext.		Fax				
k.	*E-Mail Address					-				
I.	*Designation		<b>—</b>				Attach a	letter o	f collat	ooration
m.	*Letter of collaboration				Browse	. ×	for each	Collabo	orator.	



Applicant Info

4. Principal Investigator CV

Attach an up-to-date, abbreviated version of your curriculum vitae (CV) in PDF format. Your CV **should not exceed 3 single-spaced pages**, excluding the list of publications and grants. Publication lists may include manuscripts in preparation or manuscripts submitted. **After submission**, and once a manuscript has been accepted for publication, updates can be made in the system (<u>Item 39 – Post Submission Publications</u>) prior to the panel meeting and will be brought to the attention of the panel. CCS is not a member organization of the Common CV Network, therefore the Common CV should not be used due to Common CV use restrictions.

#### In-depth information: uploading documents as attachments

For detailed instructions on how to upload a document as an attachment to your application, consult <u>Appendix A: IV. Uploading document attachments</u>

**Content:** It should not be a lengthy, all purpose CV; only include the following information:

For research participants (Principal Investigator, Co-PI, Co-Applicant and Additional Author roles):

- i. academic degrees
- ii. details of employment since graduation
- iii. list of publications during the last 5 full-time, or equivalent, working years (Highlight relevant publications to this submission. A standard reference style is recommended (e.g. first author, article title, journal title, date of publication, volume, issue, location (pagination). For multi-author publications, indicate the total number of authors).
- iv. grant support received in the past 5 years

**Naming convention:** Note that the file name will auto populate the Attachment Title, please use the following format: [lastname\_firstname-CV].



This section is mandatory and plays no part in the review or funding of an application. The data is used for statistical and communications purposes only.



This section is optional and plays no part in the review or funding of an application. The data is used for statistical and communications purposes only.



Certif	ficates			
7.a. Bioh	azard/Biosafety	7.b. Animal care	7.c. Ethics	

**For all three certificate types:** Indicate whether or not the proposal is subject to certification under the auspices of any or all of the Biohazard/Biosafety Committee, the Animal Care Committee or the Ethics Review Board (or their equivalents) of the Host Institution and participating institutions (if applicable).

Where there is more than one institution involved, it is the responsibility of the Principal Investigator to ensure that appropriate certification from all participating institutions is secured and the certificates are submitted to CCS at the time of funding.

**Submission of certificates for successful grants:** Please be advised that it is the applicant's responsibility to ensure that all necessary certificates are provided to CCS. Failure to provide complete and valid certificates will result in all grant funds being encumbered pending receipt of the required documentation and may eventually lead to cancellation of the grant.



Indicate whether or not the proposal uses human samples.

CCS is committed to ensuring that high quality bio-specimens are used in research that it funds, as these yield high, reproducible quality data. It is the responsibility of the Principal Investigator to ensure that appropriate evidence that the PI has registered/enrolled for bio-specimen collection with a quality assurance program are submitted to the CCS at the time of funding. This applies equally to all prospective (new) bio-specimens used in the CCS-funded research that will be collected and/or all retrospective (old) bio-specimens used in the CCS-funded research that have previously been collected and will come from a biobank(s).

There are a number of internationally recognized programs that provide assurance of a known standard and level of quality for biospecimens. These programs include those available from the Canadian Tissue Repository Network (CTRNet) and programs such as CAP, ISO or CLIA (<u>learn more</u>). Participation in external quality assurance programs will be considered eligible grant expenses.

**Submission of documentation for successful grants:** Please be advised that it is the applicant's responsibility to ensure that all necessary documentation are provided to the CCS. Failure to provide complete and valid documentation will result in all grant funds being encumbered pending receipt of the required documentation and may eventually lead to cancellation of the grant.

#### Certificates

#### 8. Human embryonic stem cells involvement

We ask that any applicant who proposes the creation or use of human embryonic stem cells, or proposes any research that would fall under the Federal Legislation or the CIHR



Guidelines for Human Stem Cell Research, indicate this in the section provided and must disclose all relevant details in the proposal.

9. \*Need for project 10. \*Goal of project 11. \*Project description 12. \*Engagement of Survivors/Caregivers 13. \*Future impact

All applicants must provide a public summary, in simple, non-technical language in the format specified.

This public summary will be used:

- to facilitate understanding of the research for both survivor/caregiver members of the panel as well as CCS stakeholders
- for adaptation and publication on the CCS website, social media channels, and electronic and print materials such as newsletters, donor reports, and media releases.

**Format:** For the public summary, the following character limits apply:

- need for project **should not exceed 500 characters** (including spaces)
- goal of project **should not exceed 500 characters** (including spaces)
- project description should not exceed 500 characters (including spaces)
- engagement of survivors/caregivers **should not exceed 500 characters** (including spaces)
- future impact should not exceed 650 characters (including spaces)

#### NOTE: tips for copying and pasting formatted text into the rich text editor

Abstract

14. \*Scientific abstract

The scientific abstract you submitted as part of the Abstract registration will appear. Modifications can be made at this time, however, you must indicate this in section 18 (Abstract changes).

The detailed scientific abstract will be examined by the panel as an integral part of the application. It will be used as an aid in assigning the application to the most appropriate expert reviewers.

Content: Your abstract must include the following sections:

- a detailed summary which clearly describes the problem to be investigated
- the objectives of the proposed work including any previous work done by team members in the area, experimental design(s), methods and analysis plans
- the relevance of the research to cancer survivorship, including the impact that results will have on specific challenges in cancer survivorship

Format: Your abstract should not exceed 4200 characters (including spaces), or roughly one full page, single spaced.



#### NOTE: tips for copying and pasting formatted text into the rich text editor

Abstract 15. \*Non-confidential scientific abstract

The non-confidential scientific abstract you submitted as part of the Abstract registration will appear. Modifications can be made at this time; however, you must indicate this in section 18 (Abstract changes).

For applications approved for funding, the non-confidential scientific abstract will be posted along with the funding results on the CCS research and CIHR websites.

Please include a duplicate of your scientific abstract – with proprietary information removed. This abstract may also be shared with potential donors and CCS stakeholders when relevant.

**Format:** Your abstract **should not exceed 4200 characters** (including spaces), or roughly one full page, single spaced. Note that the character count may be different when copying text from Word due to formatting.

Abstract

#### 16. Keywords/Technical terms

#### The keywords you submitted as part of the Abstract registration will appear. Changes can be made at this time.

Provide up to a maximum of ten specific keywords or descriptive technical terms/ methodologies that best describe the scientific and technical aspects of your project.

**NOTE:** Enter one keyword or technical term per line.

Abstract 17. \*Impact statement

The impact statement you submitted as part of the Abstract registration will appear. Changes can be made at this time. Note that the maximum number of characters allowed has been increased to 6300 characters to accommodate brief evaluation plan.

Please describe how the project will promote major advancement(s) in cancer survivorship research, which will generate relevant new knowledge and/or develop and evaluate practical strategies and interventions, in real world settings, that will prevent or diminish the adverse sequelae of a cancer diagnosis and have a positive impact on subsequent health outcomes for cancer survivors. An indication of how success will be measured should be described in brief.



**Format:** Your impact statement **should not exceed 6300 characters** (including spaces), or roughly one and a half full pages, single spaced. Note that the character count may be different when copying text from Word due to formatting.

#### NOTE: tips for copying and pasting formatted text into the rich text editor



Please indicate if significant modifications have been made since Abstract registration.

**Note:** Modifications to the submitted Abstract are permitted. (Substantive changes that significantly alter the overall goals and aims of the proposal relative to the abstract registration are not permitted.)

Proposal 19. Table of Contents

OPTIONAL: Include a brief table of contents to help guide the reviewer through the proposal.

#### NOTE: tips for copying and pasting formatted text into the rich text editor



20. \*Proposal

#### Content:

A detailed outline of the work to be performed, clearly stating:

- the rationale for and aims of the cancer survivorship program, including any previous work done by team members in the area.
- the experimental design, methods, and proposed analysis, backed up by strong rationale and preliminary data where available.
- a description of the research environment where the work will take place.
- a description of how implementation science, community-based approaches, and new investigator engagement plans will be integrated into the program.
- how survivor/caregiver members of the team will be actively engaged.
- details of which member(s) of the research team will be responsible for which aspect of the project, including a rationale for their inclusion in the project.

**Format:** Proposals must be limited to **a maximum of 52,000 characters** (spaces included), or roughly twelve pages, single spaced. Note that the character count may be different when copying text from Word due to formatting.

Figures, tables, charts and their associated legends **must NOT be embedded in the text**. For information regarding accompanying figures, tables, charts and associated legends, see <u>item 23 – Tables, Graphs, Charts and Associated Legends</u>.

**Abbreviations:** Abbreviations must be initially explained within the proposal. A list of abbreviations, if included, counts towards the 42,000 character limit.



To insert special characters you must use Alt codes or the special character tool in EGrAMS and not Symbol font. Copying text from Word for Greek or French characters using Symbol font will result in these special characters being lost (usually converted to some other letter). For example, in the case of  $\mu$ , this will be converted to a lower case m.

NOTE: tips for copying and pasting formatted text into the rich text editor

Proposal

21. \*Knowledge translation and mobilization strategy

Describe the knowledge translation and mobilization strategy. Inclusion of collaborators and partnerships with other research institutions, networks and/or community groups are encouraged. Describe any products expected to result from this funding (if applicable), as well as any plans for uptake by end-users.

**Format:** Your knowledge translation and mobilization strategy must not exceed **6,300 characters** (spaces included), or roughly one and a half pages, single spaced. Note that the character count may be different when copying text from Word due to formatting.

Proposal

#### 22. Research team contributions

List each research team member (both those named on the grant as a Participant and any others not named), and indicate the % of the project work to be completed by each individual. The total % should add to 100, do not add a '%' sign in the '% of work' field.

Proposal

23. Tables, graphs, charts and associated legends

Assemble and appropriately label your figures, tables, graphs, charts and associated legends into one PDF document, **not to exceed 8 pages in length and 5 MB in size**. Include 5 pages of data figures/tables/graphs/charts plus 3 pages of supporting non-data schematics/flow diagrams.

Eligible figures, tables and charts can include graphs, diagrams displaying data or nondata schematics/flow diagrams as well as project timelines. Tables should **not** include descriptions of team responsibilities, as this information should be included within the proposal.

Legends must be limited to providing only the information necessary to understand the associated figure or table and must not be used as a means of circumventing the proposal's character limitations. Margin limitations do not apply. Font size should not be smaller than 10 point.

**Naming convention:** Note that the file name will auto populate the Attachment Title, please use the following format: [lastname\_firstname-figures].



#### In-depth information: uploading documents as attachments

For detailed instructions on how to upload a document as an attachment to your application, consult <u>Appendix A: IV. Uploading document attachments</u>



24. \*List of references

Provide a list of references cited within the proposal. A standard reference style is recommended (e.g. first author, article title, journal title, date of publication, volume, issue, location (pagination)).

#### NOTE: tips for copying and pasting formatted text into the rich text editor



Applicants are cautioned to include all essential information within their proposal (<u>item</u> <u>20 – Proposal</u>) as **reviewers are not obligated to review the appendices**. Appendices will normally be used to present reprints, preprints or manuscripts. Additional photographic or other graphical material may also be presented at the discretion of the applicant. Please **limit the size (10MB) and number of appendices**. (Reminder: use PDF format).

Applications that are integrally based on survey instruments, measurement tools or clinical protocols must include these as an Appendix to the application. Proposals that require informed consent forms should include these for the benefit of the reviewers.

Do not include reviews from other agencies.



#### 26. Disclosure of commercial or conflict of interest related to this application

If any of the Principal Investigator, Co-Principal Investigators or Co-Applicants have a financial or other material interest in any Company, Corporation or other commercial venture **whose business activities are related to the subject matter of this grant application**, the nature of that interest must be disclosed and a description of how conflict of interest, if any, will be managed must be provided.

Such interests include, but are not limited to: owning a substantial number of shares of the Company (e.g., 5% or greater), sitting on the Board or other Committees of the Company, having an appointment (full- or part-time) as an Officer or Staff member of the Company, acting as a Consultant or Advisor for the Company, having any contract for services with the Company, receiving remuneration of any kind from the Company, etc.

Please describe fully, in non-confidential terms, the nature of the relationship or material interest, the business activities of the Company in question, and how those activities



relate, if at all, to the grant application. Care should be taken to describe any perceived or real conflicts of interest in this case, and what steps have been or will be taken to minimize these conflicts.

Budget Budget request

Requests for budgets up to 5 years will be considered in this competition.

The grant maximum limits for items 28-a Supplies and Expenses (including conference travel) and 28-b Salaries and Wages and 28-c Permanent Equipment combined are \$500,000 per year per grant to a maximum of \$2,500,000 over a five-year period.

Do not include infrastructure/overhead charges or levies. Only shared or institutional services (e.g. glass washing, etc.) are acceptable, however, specific itemized costs for these expenses must be provided; percentage charges are not permitted. See the CCS website for further information on <u>Financial Administration</u>.

## Budget validation: "funds requested does not equal budget amount"

Note that your final budget amount will be validated against the figure entered in <u>item 2: Project Information</u> for **Amount of Funds Requested**. Your final budget amount as entered into the system is viewable on the Budget Summary page, the last page of the Budget section/tab.

Budget		
Budget request		
Category :	Program Expenses - Supplies and Expenses	

Include expenses for materials, minor equipment (<\$1000 per line item), services and research and conference travel (including expenses expected to be covered for survivor/caregiver participants).

Note that funds should be set aside in the budget to facilitate travel of teams for networking purposes annually. Networking activities will primarily take place in Vancouver, BC.

It is expected that funded researchers publish in high-quality, peer-reviewed journals. Open and unrestricted access to published research in freely accessible, high-quality scientific journals available via the Internet is supported. Therefore, budgets proposed may include a line item for the cost of charges, such as article processing fees (APFs) that may be required for open access to publications in such online journals.

**Justification attachment:** Attach a detailed justification (in PDF format) for all line items requested in this budget category in the first year (note that each budget category requires a separate budget justification document). Requested items must be justified to allow the grants panel to evaluate. It is not necessary to repeat the narrative for each subsequent year unless there are substantial differences.



• **Naming convention:** please use the following format: [lastname\_firstname-justification-supplies].

tes Lay summa	ary Abstract	Proposal	Budget	Other funding	Panel Tracl	Close X		
■ Save ■ Save → ■ Validate ■ Errors ₩ PDF Attach PDF containing								
	Program Expenses -	Supplies and	Expenses	Type: line	tification for ea item here			
Classification Seq. : Attachment :	1		Browse	Su <u>b</u> Type : D	irect	<u>N</u> arrative : 📧		
Instructions : Include expenses for materials, minor equipment (<\$1000 per line item), services and research travel (but not conference travel). Budgets may also include a line item for the cost of charges, such as article processing fees (APFs) that may be required for open access to publications in online journals. For each year below please indicate the amount requested for the grant year, ex: 2011 = lub.1.2011 til. lue 30, 2012. NOTE: Attach a detailed justification (in PDE format) in						APFs) that may be ount requested for		
Description	า		2011	2012	2013	Total Notes 🔺		
						<b>*</b>		
						*		
						ا		

Additional budget lines: If you require more than 10 budget lines, click the **Save** button and 5 more lines will be added.

Budget		
Budget request		
Category :	Program Expenses - Salaries and Wages	

Graduate students, postdoctoral fellows, research associates, technical and professional assistants are among those eligible to receive salary support from a grant. However, please note the following:

- Any person holding an academic rank equivalent to Assistant Professor or higher cannot be considered to be a professional assistant or research associate, and therefore may not be paid from a grant.
- Employees of the federal or provincial governments and investigators or research personnel based outside of Canada are not eligible to receive salary support from a grant.
- Funds will not be awarded for secretarial support.
- Salaries requested should conform to the Host Institution rate based on the experience of the individual required for the project. If the person is unnamed, justify the need for a trainee with the number of years of experience required specifying the work to be undertaken.

List all members of the proposed research team for whom support is sought, **including survivor/caregiver participants (where support is considered as salary/wages or remuneration)**. Give appropriate details regarding their specific qualifications, duties and proposed salaries or stipends. If any individuals will be supported on a part-time basis, indicate the amount of time to be spent on this work. If support is sought for an individual to be recruited, please indicate this clearly and provide the same level of detail and justification.



If there are individuals who are part of the research team and for whom expenses will be incurred, but for whom salary support is not being sought (e.g. trainees being paid from other sources such as external scholarships or fellowships), ensure that their participation is fully described so that their impact on the total budget request may be evaluated by the Panel.

For salaried employees of the Host Institution, clearly indicate the budgeted amount for fringe benefits, adhering to the policy of the Host Institution. Fringe benefits can only be awarded for postdoctoral fellows if mandated by the Host Institution.

In all other cases, CCS considers Student and Postdoctoral Fellow salaries to be training awards as defined by Section 56(1)(n) of the Income Tax Act. As such, **do not include allowances** for CPP/QPP, Employment Insurance or provincial health taxes. In addition, fringe benefits such as medical, dental or private pension plans as well as academic fees are only eligible if mandated by the Host Institution.

**Justification attachment:** Attach a detailed justification (in PDF format) for all line items requested in this budget category in the first year. Requested items must be justified to allow the panel to evaluate. It is not necessary to repeat the narrative for each subsequent year unless there are substantial differences.

• **Naming convention:** please use the following format: [lastname\_firstname-justification-salaries].

ites Lay summary Abstract Propos	al Budget	Other funding	Panel Tracl	Close X				
Save Save Validate Errors PDF  Attach PDF containing								
Budget request         justification for each           Category :         Program Expenses - Salaries and Wages         Type :								
Classification <u>S</u> eq. : 1		Su <u>b</u> Type : D	irect	Narrative : 🔳				
Attachment :	Browse							
Instructions : List all members of the proposed research team for whom support is sought. Give appropriate details regarding their specific qualifications, duties and proposed salaries or stipends. Complete instructions, including applicable stipend levels and eligibility for salary support, are listed in the Grant Application Guide. For each year below please indicate the amount requested for the grant year, ex: 2011 = luk 1, 2011 til lune 30, 2012. NOTE: Attach a detailed institucation (in PDE format) in								
Description	2011	2012	2013	Total Notes 🔺				
				11111111111111111111111111111111111111				
				<b>i</b>				
				<b>t</b> a				

Additional budget lines: If you require more than 10 budget lines, click the **Save** button and 5 more lines will be added.

Budget		
Budget request		
Category :	Equipment - Permanent Equipment	

Only single equipment items in excess of \$1,000 each should be listed as permanent equipment. Equipment items costing less than \$1,000 each are to be included under <u>Supplies and Expenses</u>. Equipment requests cannot exceed 10% of the requested budget.



CCS will consider requests for funding for the purchase of permanent equipment integral to the proposed research project.

**Justification:** List each equipment item and the amount requested and, for each such item, **provide a detailed justification that addresses the following:** 

- 1. A description of equipment (including manufacturer, model number and accessories requested).
- 2. The estimated cost of equipment and accessories (include quotations beside line items).
- 3. A justification of the request:
  - Is this to replace existing equipment, to make new types of measurements or to furnish a new laboratory?
  - What equipment is now being used for this purpose?
  - If the applicant is moving to a new location, information should be provided on what equipment will be relocated, what commitments have been made by the Host Institution or other granting agencies and what major items of equipment will be shared within the institution.
- 4. Provide a list of all requests for research equipment which are presently being considered by other funding sources or which are about to be submitted.
  - This list should include all applications for equipment items from CCS, other granting agencies and other sources (e.g. industry, private foundations, start-up funds, etc.).

**Justification attachment:** Attach the detailed justification addressing the four issues outlined above (in PDF format) for all line items requested in this budget category in the first year. Requested items must be justified to allow the panel to evaluate.

• **Naming convention:** please use the following format: [lastname\_firstname-justification-permanent-equipment].

**Quotation attachment:** Attach quotations (one PDF containing the required quotes – see screenshot below) for each line item:

- For items costing less than \$10,000 each, provide a single quotation in Canadian dollars. Include applicable taxes (net, after rebates if applicable).
- For items costing more than \$10,000 each, provide two (2) independent quotations in Canadian dollars. Include applicable taxes (net, after rebates if applicable).
- **Naming convention:** please use the following format: [lastname\_firstname-quotation-item-name].



ites Lay summa	ary	Abstract	Proposal	Budget	Other funding	Panel	Track (	X	lose
Save 3.ave	🛢 Save 🖡 🖾 Validate) 🗏 Errors 🐺 PDF 🕴 🚹 Show Tree 🕢 🕟								
Budget request			k on th	o ± oign	to onon on				
Category :	Equipme			t item be	to open an low	enditure			
Classification Seq. :	4					ect		<u>N</u> arrati	ve : 🖃
Attachment :					ocate the				
	List singl		ument	on your	computer		pment is to be listed		
Instructions :	only. For (i.e. one each line	-	k Save	to uploa	d and save	0,000) by	depending on the c clicking the plus sign a detailed justificati	(+) icon	on 📃
Descripti	on			2011	2012	2013	3 Tot		File 🔺
					2)	-			O vse
					<u>e</u> ,			DIOW	vse

Additional budget lines: If you require more than 10 budget lines, click the **Save** button and 5 more lines will be added.

Care should be taken in formulating any equipment request; subsequent substitution of approved equipment items will not normally be permitted. The equipment request should anticipate equipment needs, if any, beyond the first year of the grant.



29. \*Summary of other funding applied for and received 30. Other funding confirmation

This section provides reviewers with a sense of the **Principal Investigator and each Co-Principal Investigator(s)** research time committed to other projects, and CCS uses the information administratively to ensure that there will be no overlap in funds for similar work.

There must not be substantive overlap (more than 50%) with any pending application (including those at the abstract or Letter of Intent submission stage) to any other CCS Research program as of the full application due date for the application to be considered.

**If you are not currently receiving or seeking funding from other sources:** Attach a document (in PDF format) stating this.

**If you are currently receiving or seeking funding from other sources:** Attach a document (in PDF format) that follows the formatting instructions outlined below.

Using the categories of <u>a</u>) Active Grants and <u>b</u>) Pending or Submitted Grants, list chronologically all grants currently being applied for, applications pending, applications about to be submitted and all grants received, for the current year and for the entire period covered by this application. This should include all applications for support from the CCS and other granting agencies and other sources (e.g., industry, private foundations, etc.) for the Principal Investigator and each Co-Principal Investigator. It is not necessary to duplicate information that may apply to more than one investigator. Please list each grant/application only once, clearly indicating all of the applicants that are affiliated with that grant.



Note that Investigators may not accept funds from tobacco manufacturers or from the Council for Tobacco Research or the Smokeless Tobacco Council while holding a CCS grant.

Abstracts / summaries, as submitted in the original application for funding, must be submitted for each of the grants/applications, ensuring that the title of the project and funding source is clearly indicated. (Note: budget pages are not required.) Include these abstracts/summaries following the list, in the same order as they appear in this section.

## Note that applications with missing other funding information or abstracts/summaries will be considered incomplete.

The following format is to be used:

Title of Grant:	
Source:	
Dollars Awarded <sup>2</sup> :	
Dates of Approved Project <sup>3</sup> :	
Term:	
Name of P.I. (% of effort for this grant):	
List of Co-Applicants⁴ (% of effort for this grant):	
The major goals of this project are <sup>6</sup> :	
% Overlap <sup>7</sup> :	

#### PENDING GRANTS<sup>8</sup>

Title of Grant:	
Source:	
Dollars Requested <sup>9</sup> :	
Dates of Proposed Project:	
Name of P.I. (% of effort for this grant):	
List of Co-Applicants⁵ (% of effort for this grant):	
The major goals of this project are <sup>6</sup> :	
% Overlap <sup>7</sup> :	

#### Notes

<sup>1</sup> List information on all active grants from any source including CCS and other agencies. (Use full name of funding agency.)

<sup>2</sup> Actual dollars awarded. Specify whether per annum or total.

<sup>3</sup> Show the start and end dates for which the grant is (would be) funded.



<sup>4</sup>List, in alphabetical order, all Investigators on the grant, including yourself, if you are not the Principal Investigator.

<sup>5</sup> Identify, for each Investigator also named on the current CCS application, the percentage of their research effort allocated to this grant.

<sup>6</sup> Complete the statement "The major goals of this project are" with a one-sentence description.

<sup>7</sup> Identify the percentage overlap, if any, that the other grant's budget and/or specific aims have with respect to the current CCS application under consideration. Briefly justify your response, especially in cases where you declare that there is some overlap, or where you declare there to be no overlap with another grant that has a very similar title.

<sup>8</sup>Complete the same information for any pending grants.

<sup>9</sup> Dollars requested. Specify whether per annum or total.

**Naming convention:** Note that the file name will auto populate the Attachment Title, please use the following format: [lastname\_firstname-other\_funding].

Panel

31. Panel recommendation 32. Reviewer recommendation 33. Reviewer exclusions

The panel and reviewer recommendations and exclusions you submitted as part of the Abstract registration will appear. You can make changes to these sections at this time.

**Item 33 Reviewer Recommendations:** Some applications are sent to other experts for additional review (external reviewers). Applicants must suggest the names of at least 3 (5 if submitting application in French) impartial reviewers who have the necessary expertise to critically evaluate the application and with whom you do not collaborate.

**Item 34 Reviewer Exclusions:** Applicants may also suggest individuals they would prefer not be contacted as potential reviewers (panel members and/or external reviewers); specific details should be given as to the reason for exclusion. **Please note that any exclusions you list will be viewable to all panel members assigned to review your application.** 

Tracking 34.a. Research focus

The tracking information you submitted as part of the Abstract registration will appear. Changes can be made at this time.

Responses are to be limited to the scope of the proposed research for the duration of the proposed term. This information is used solely for statistical/reporting purposes and will not be used as part of the scientific review of the application. Select the research focus of the proposal.

Tracking

34.b. Research subject

Select the research subject(s). Be sure to check at least one item.



Tracking			
34.c. Cancer site relevance			

Select a maximum of three cancer sites where the research will be most relevant. Indicate the degree of relevance (percentage). The total should equal 100%. Only use the **Details** description field to describe the site if you have selected **Other** as a site.

Note: Do not enter a '%' sign with your percentage, only enter the number.

Tracking				
34.d. Common	Scientific Outlin	e (CSO)		

Select a maximum of 3 codes which best describe the research. Full details of the Common Scientific Outline can be found at the International Cancer Research Portfolio website (<u>https://www.icrpartnership.org/cso</u>).

Release 35. Release form

CCS depends on donor dollars to fund its grants. Applicants must declare their willingness to allow CCS to provide minimal details of their grant to potential donors/partners. For successful investigators, the grantee must declare their understanding that competition results (PI, HI, title, value of grant, lay summary) will be posted on the CCS and CIHR websites. Lay summaries of the progress and impact of the research may be posted in CCS public communications, press releases, social media or other communications.

HOD/Dean

36. Head of Department/Dean confirmation

Approval of this application is to be completed by the Head of your research department and must be completed for you to submit your application. If you are the Head of the Department, this section must be completed by the Dean. You must obtain confirmation that s/he has read and understands the <u>Host Institution/Canadian Cancer Society</u> <u>agreement</u>. Signing authorities will be directed to the CCS website's <u>policies and</u> <u>administration</u> pages before providing their confirmation online.

**Read only access for applicants:** This section can only be completed by the signing authority designated in <u>Step 1: Add signing authorities</u>. You have read access and can thus monitor when/if the section is complete.

Research host

37. Executive authority of the host research institution

Approval of this application is to be completed by the executive authority of the host institution where the research will be conducted and must be completed for you to submit your application.



Finance host

#### 38. Executive authority of the host finance institution

If the host institution administering funds is different from where the research will be conducted, this section must be completed for you to submit your application. It is to be completed by the executive authority of the host institution administering funds.

#### **IMPORTANT: executive authority sign-off**

Sections 36 and 37 (and 38, if relevant) are mandatory for submission of your application.

Publications

39. Post submission publications

**Publication lists included in this section prior to submission will be removed**. Use this section to provide an update (in PDF format) to the status of your publications only **after** you've submitted your application. (Your initial list of publications should be included as part of your CV, per item 4 – Principal Investigator CV.)

You can update (i.e. save over or re-upload) the document as often as you need to, up until the review panel meeting.

**Naming convention:** please use the following format: [lastname\_firstname\_publications\_yyyymmdd].



#### I. Validation

Before you can submit your application, you must go through a validation process in order to identify any items left incomplete or filled out incorrectly. You can choose to either a) validate the full application or b) validate one section at a time.

#### a) Validate the full application

Index Background Applicant	info Abstract Proposal Panel Tracking	Re	elease		(	
Description			Status	Del	Errors	Comments
<ul> <li>11. Tables, graphs, charts and associated to the second second</li></ul>	1. Click on the Index tab 2. Click Validate 3. You can choose to either: a. view the errors for the full application, or b. view the errors per section			××××	3b 🙁	
17.a. Research focus 17.b. Research subject 17.c. Cancer site relevance 17.d. Common Scientific Outline Filter Options : ALL		3a	☑ ☑ ☑ ☑	X X X X	2	Validate

#### b) Validate one section at a time

Must be conducted once for every section (e.g. Background, Applicant Info, Budget, etc.) of the application. Sections are identified as tabs in the banner across the top of the application.

Upon completion of all pages within a tab/section of the application, click the **Save** button. Next click the **Validate** button:

1	Index Background	2. Applicant Info	Certificates	Lay Summary	Abstract	0	X Close	e
Q	Save Save +	🖬 Validate) 🗏 Erro	rs 📮 PDF					$\odot$
	Applicant Information					Hide I	nstructions	5
0	Your User Profile information appears below however this section sh (1.) Save your entries al will take place a will take place a will take place a cost of the salways considered as your current mailing (2.) Click the Validate button						4	
a	Applicant Name	Joe Smith	2.0	lick the val	Idate butt	O Mr	O <sub>Ms</sub> O	Prof
b.	Institution							

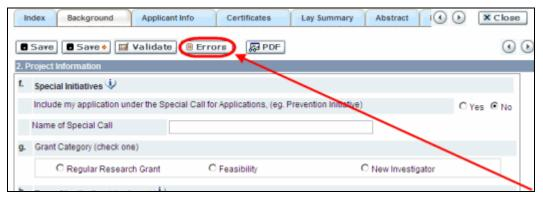
#### For both type a) and b) validation, follow the below instructions:

- 1. If errors are found, a dialogue box will open with details.
  - Click the + symbol under the +Info heading for information about the cause and solution of the error.
  - Click the checkbox to the left of the error listing to be taken to the page where the error has occurred.



Errors and Warnings 🔍 📜						
Program Name: Prevention Initiative Translation Supplement Award -2010						
Click the checkbox to go to the page where the error occurs						
Critegory Code Descripti	on +info					
Applicant Info FS-002 (a. Is this your first Student Travel Award application to the Canadian Cancer Society Research Institution (formerly the NCIC)?) field must be completed						
Sr Cause	Golution					
1 A mandatory application entry has not been made. The application	Return to the section of the application where this field exists and complete the					

- 2. To view the dialogue box with the list of errors again, click the **Errors** button:
  - Note: The list of errors will not be updated to reflect any corrections you've made until you click **Save** and then **Validate** again.



3. When all errors are resolved for every section, click the **Close** button to exit the application:

Applicant Joe	Test	Program :	Prevention Translation Supplement Award EOI - 2010
Application : Joe	Test's Prevention Initiative test applie	cation	Show Documents
Index Proj	ject Information		X Close
Save S	Save 🔸 📓 Validate 🛽 🖲 Error	s 🛃 PC	F Ishow Tree ()
3. Participants			Hide Instructions
lookup feature and	enter their e-mail address in the field prov	ided as the sea	picable to your application. If a participant is an EGrAMS user, use the inch criteria. The form will be auto-populated with their contact er submission of the EOI are permitted and must be provided to the
Contact Type			



#### II. Preview and submission

1. From the **Application workbench**, click the button to do a final validation of your application:

Application Workbench	h															
Programs you've applied to (2)			Application workbench													
Program name	Deadline		Program	і Т	TRV13-1 Tr	ravel Awards 1 -	- 2013								<u>~</u>	
Programs with Applications in progress (2)			Deadline		01/15/2013	05:00:00 PM Eas	tern Time (	US & Can	ada)			-	Cetting Started	g FAQ d	Exit Workbench	
Knowledge to Action Grants - 2	Dec 17, 2012		Dr Joe Te		-						/					
Travel Awards 1 - 2013 Jan 15, 2013			Applica	tions	<b>V</b>					/						
Programs with Submitted applications (0)			Sel. Proj	ject ID	Title			Institutio	n 🦯		Save	Statu	us D	Delete Erro	rs App. 📤	
Programs with Application history (0)			TRV	/13-1	1						• 🛃	APP	- P	×	۲	
					-			/								
							/									
		-	·			~									-	
Funding opportunities (3)		•						7		2	7					
Program name Deadline					Edit	Validate	Preview	Print	Submit	Partic	ipant		Program	Program	Show	
Innovation Grants 2 - 2013 Feb 15, 2013									1	Permis	sions	5	ynopsis	Notes	Documents	
Impact Grants - LOI - 2014	Mar 25, 2013				d referen											
Career Development Awards in P	Apr 01, 2013		Sel. Titl	e Fii	rst Name	Last Name	Instituti	on	Email	+Info.	Notify	Save	Remind	i Status	Delete 📤	
	-	Researc	h Superv	visor / Mei	ntor											
Your profile			* Dr	Ja	ane	Doe	Universit	y of I 😶	jane.doe@egra	•••	1		1	Pending	×	
Dr Joe Test	[														<u> </u>	

2. If Errors are found, click the A button for information about the errors:

Application Workbenc	h														
Programs you've applied to (2)			Ар	plication v	vorkbenc	h 🐠 💴									
Program name	Deadline	1	Pro	gram	TRV13-1 Travel Awards 1 - 2013								U U U		
Programs with Applications in progress (2)			Dea	Deadline 01/15/2013 05:00:00 PM Eastern Time (US & Canada) Getting Started										Exit	
Knowledge to Action Grants - 2 Dec 17, 2012				Dr Joe Test											
Travel Awards 1 - 2013	Jan 15, 2013		Ар	plications	4										
Programs with Submitted applications (0)			Sel.	Project ID	Title			Institution			Save	Status	Delete Erro	📕 App. 📤	
Programs with Application history (0)				TRV13-1							Z	APP - W	× 🚺		
														_	
		-												~	
Funding opportunities (3)		١					B	7	0	27					
Program name	Deadline				Edit	Validate	Preview		Submit	Particip	9	Program	Program	Show	
land the Grant B. 2010	5-1 45 0040				Lun	vandate	eview		oupmit	Permissi		Synopsis		Documents	

- 3. Errors can be corrected through the Menu.
- 4. To generate a PDF of your application, click the *button*:
- 5. To preview your application in EGrAMS, click the button:
  - Use the left side menu links to navigate to specific pages, or use the forward/backward arrows to view page by page.
  - Click the **Close** button to exit the preview screen.
- 6. Once you've validated all errors, click the ebutton.

#### **III.** Confirmation

Once your application is submitted, a confirmation email will be sent to you by the EGrAMS system.



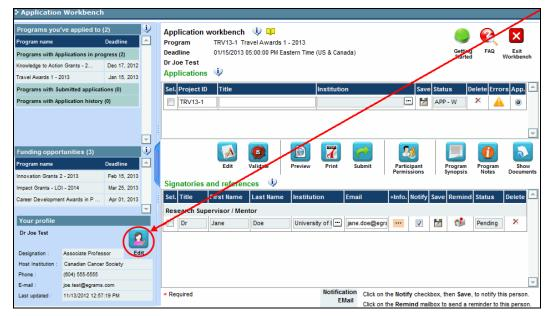
### Troubleshooting

#### Host Institution field is empty or incorrect, and lookup button does not work

**Problem:** I am creating my application. The is button in the Host Institution field does not open a lookup box.

**Solution:** The Host Institution field is auto-populated from information provided in your profile. You will need to update this information in your profile first, then log out of EGrAMS and log back in and create your application.

*To update your profile:* From the **Application workbench**, click the button.



#### Delete an application

Problem: I need to delete my application.

**Solution:** Go to the **Application workbench**, click the × button, click OK in the pop-up.

Application Workbench	h			
Programs you've applied to (2)			Application workbench 🤃 💷 💦 🔀	/
Program name	Deadline		Program TRV13-1 Travel Awards 1 - 2013	
Programs with Applications in progress (2)			Deadline 01/15/2013 05:00:00 PM Eastern Time (US & Canada) Getting FAQ Pxit Started Workben	ich
Knowledge to Action Grants - 2	Dec 17, 2012		Dr Joe Test	
Travel Awards 1 - 2013	Jan 15, 2013		Applications 😲	
Programs with Submitted applications (0)			Sel. Project ID Title Institution Save Status Deleterrors App.	
Programs with Application history (0)			🔲 TRV13-1 🔤 🔀 APP - P 🚫 💿	
				1
		-		-
Funding opportunities (3)		1	1 🛛 💽 🗊 🛜 🔄 🔄 🚺	
Program name	Deadline		Edit Validate Preview Print Submit Participant Program Program Sho	
Innovation Grants 2 - 2013	Feb 15, 2013		Permissions Synöpsis Notes Docum	ients
Impact Grants - LOI - 2014	Mar 25, 2013		Signatories and references 🔱	
Career Development Awards in P	Apr 01, 2013		Sel. Title First Name Last Name Institution Email +Info. Notify Save Remind Status Delete	
		-	Research Supervisor / Mentor	
Your profile			* Dr Jane Doe University of ( jane.doe@egra 😶 📝 🚮 Pending 🗙	
Dr Joe Test	<b></b>	2		1



#### Budget error during validation

Application stage: Step 3: Validate and submit your application

**Problem:** When I validate my Budget section, I get an error that reads "Funds requested [or Project cost] does not equal budget amount". What does it mean and how do I fix it?

**Solution:** The second page of the application (i.e. <u>2. Project Information</u>) contains two fields under item (e) – Amount of Funds Requested and Project Cost. The values entered in these fields must match the values in your budget summary.



# **APPENDIX A: The application interface**

## I. Navigation

Use the tab banner and arrow buttons to navigate through your application:

① Tab banner ② The curren highlighted	
> Face Sheet Transactor 🔍 🛄	(*)-required field Timeout Left: 36 mins Date: Jul-02-09
Applicant Joe Smith Application : Joe Smith, test Research Grants ap	Program : Research Grants - 2010 plication Show Documents
Index Background Applicant Info	Certificates Lay Summary Abstract ( ) X Close
🛢 Save 🛢 Save 🔶 🔝 Validate 🥘 Er	rors PDF 🔬
1. Applicant Information	Hide Instructions
NUIE guick overview of your	is section should indicate whe A Move forward to the next page
a. App entire application	Title @ Dr C Mr C Ms C Prof

- 1. **Tab banner** The application is divided into several sections (e.g. Background, Applicant Info, Certificates, Public Summary, etc.). The section names are displayed as tabs in a banner at the top of every page on the application.
- 2. Current tab The current tab you are viewing is always highlighted in white.
- **3.** Show more tabs You can manipulate the tab banner to show hidden tabs by clicking the left and right arrows that sit to the right of the banner.
- 4. Advance page by page through application Many sections (tabs) will consist of several pages of content. You can navigate within a section by clicking on the arrow buttons that sit just above the Hide Instructions label. When you come to the last page of a section, clicking the advance arrow will take you to the first page of the next section.
- Index Clicking the Index tab will produce a map of the entire application, including check boxes to indicate where content has been entered and saved on a page.

If a file has been uploaded to a page, a paperclip icon will appear to the right of the checkbox. You can view the document by clicking the paperclip.

Each line of the index is clickable, and will take you straight to that page of the application.

Note that errors will show up in the index until you re-validate the application.





## II. Save, Validate, Errors

The **Save**, **Save** ⇒ (save and move forward to next page), **Validate** and **Errors** buttons enable users to save their work and then check to make sure they have completed the questions properly.

> Face Sheet Transaction 🔍 📜		
Applicant Joe Smith	Program : Research Grants - 2010	
Application : Joe Smith's test Research Grants appli	cation	Show Documents
Index Background Applicant Info	Certificates Lay Summary Abstract	K Close
🛢 Save ) 🖪 Save 🔸 🖼 Validate 📑 Erro	rs PDF	$\odot$
1. Applicant Information		Hide Instructions
Your User Profile information appears below however this (change as necessary).	section should indicate where the research contained in this proposa	il will take place
NOTE: Your User Profile is always considered as your curr	ent mailing address and will be used for all correspondence from the	ccs.

## Save

While some sections of the application will be pre-populated with information derived from your user profile and elsewhere, the system will still expect you to save the information that has been pre-populated, the first time you view that page of the application.

If you try to advance to the next page without saving your work, the system will prompt you to do so.

## Validate and check for errors

The validation process is a crucial step in completing your application successfully. For detailed instructions, consult <u>Step 3: Validate and submit your application</u>.

## III. PDFs

Create a PDF of **the page you are currently visiting**, including any data you have entered into the form, by clicking the PDF button.

Face Sheet Transaction	🗘 👖						<u> </u>
Applicant Joe Test	P	rogram :	Prevention Initiative	Translation Supple	ment Award -	2010	
Application : Joe Test's Prev	ention Initiative test applica	ation			Sh	low Docum	rents
Index Background	Applicant info	Certificates	Lay summar	Abstracts	0	Clos	е
🛢 Save 🛢 Save 🔶 📓	Validate 🖲 Errors	PD		l	Show T	ree	0
1. Applicant Information					Hide I	nstructions	5
Your User Profile information ap	pears below however this sec	ction should ind	licate where the resea	rch described within	this proposal w	ill take place	1

If you wish to create a PDF of your entire application, click the *button* on the **Application workbench**.



#### **IV. Uploading document attachments**

- 1. The system will automatically take the name of the document in the **Attachment Title** field.
- 2. Click **Browse** and locate the document on your computer.

4. Principal Investiga	itor CV		Hide Instructions
years; and grant suppo	CV in PDF format. It should include the following information: academic de t in the past 5 years. * An abbreviated version of the Common CV is also e use the following format: [lastname_firstname-CV].		
Attachment Title	File Pa	th	View Del 📥
		Brow	vse) O ×
	Click Browse to locate the file of your computer	on Once you've clicked Sav space will show a papero	e, this lip

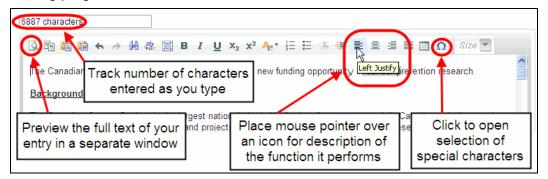
- 3. Click **Save** to upload the document as an attachment to your application.
  - The **File Name** path will be cleared and the paperclip icon will appear in the **View** column. You can click the paperclip to view the attachment:

#### V. The rich text editor

#### NOTE: copying and pasting formatted text

Text that has been formatted in a word processor can be copied and pasted into the form, and formatting will be preserved, including special characters inserted using Alt codes. The use of the Symbol font in your application text is not supported in EGrAMS. Copying text from Word for Greek or French characters using this font will result in these special characters being lost (usually converted to some other letter). For more information refer to the document <u>Using the EGrAMS rich text editor</u>.

On pages of the application where you are required to enter text blocks, you can format your text with the rich text editor, in the same way you would format text in a word processing program such as Microsoft Word.



Use the rich text editor to:

- bold, italicize or underline your text
- format footnote markers with superscript
- track the number of characters used in an entry



- character limitations for each entry are stated in the instructions posted on each page of the application, and/or in this guide
- enter special characters such as French or Greek letters
- include bulleted and/or numbered lists
- preview your text in a full screen window

#### VI. Exit

In order to exit the application and access the **Application workbench** again, you must click the **Close** button on the application. If you've forgotten to save your work before clicking the Close button, the system will prompt you to do so.

> Face Sheet Transaction	n 🔍 🛄		
Applicant Joe Smith		Program : Research Grants - 2010	)
Application : Joe Smith's	est Research Grants applic	ation	Show Documents
Index Background	Applicant Info	Certificates Lay Summary	Abstract
Save Save 🔷	🖬 Validate 🗍 🗟 Error	s 🛃 PDF	٥
1. Applicant Information			Hide Instructions
Your User Profile information (change as necessary)	appears below however this s	ection should indicate where the research of	contained in this proposal will take place
	ways considered as your curre	nt mailing address and will be used for all c	orrespondence from the CCS.



# APPENDIX B: Assign Co-Applicants access to your application

If you intend on others assisting in the completion of your online application, you will need to allow them access to the application, and set their permissions according to their role. This step is optional, as you may choose to complete the application without participation from others.

#### **NOTE: prerequisites for application access**

- 1. In order to complete this step, you must first ensure that your colleagues have active profiles within the system.
- 2. Only participants named as **Co-Principal Investigators**, **Co-Applicants** or **Additional Authors** can be granted access to your application.



1. From the Application workbench, click the Participant button:

Application Workbench	۱			/
Programs you've applied to	(2)	(ټ	Application workbench 🔱 印 🛛 🔗	
Program name	Deadline		Program TRV13-1 Travel Awards 1 - 2013	
Programs with Applications in pro	ogress (2)			Exit Norkbench
Knowledge to Action Grants - 2	Dec 17, 2012		Dr Joe Test	
Travel Awards 1 - 2013	Jan 15, 2013		Applications 🕔	
Programs with Submitted applicat	tions (0)		Sel. Project ID Title Institution Save Status Selete Error	's App. 📩
Programs with Application history	r (0)		🕅 TRV13-1 🔤 🛃 APP - P	۲
				-
Funding opportunities (3)		$\mathbb{P}$		3
Program name	Deadline		Edit Validate Preview Print Submit Participant Program Program Permissions Synopsis Notes	Show
Innovation Grants 2 - 2013	Feb 15, 2013		Signatories and references	Documents
Impact Grants - LOI - 2014	Mar 25, 2013			
Career Development Awards in P	Apr 01, 2013		Sel. Title First Name Last Name Institution Email +Info. Notify Save Remind Status	Delete 🖆
		-	Research Supervisor / Mentor	
Your profile			* Dr Jane Doe University of I jane.doe@egra 😶 📝 💕 Pending	×
Dr Joe Test	<u> </u>	2		

2. Click the Setup button:

Home	Grantee					
• Assig	n Users to	Application	🄍 🛄			
🔳 s	etup	× Delete	🖹 Reviev	¥		
Specif	ly Grant Pro	gram And Appli	cant Informat	ion and Clic	k the action	
*Grant	Program :					
*Applic	cant :	jsmith		Joe Smith		
Host Ir	nstitute :					
Resea	rch Institute	1				
Projec	t					



- 3. Use the is button to select your **Grant Program**. The rest of the fields will be autopopulated for you.
- 4. Click **Find**.
- 5. Use the 🔤 button to open the lookup box in the **Name/Institution** column.
  - All EGrAMS users you have entered on your application as <u>Participants</u> will be listed in the lookup box:

	Name / Institution			User Stat	Permission	Арр	l. (	Cat.	Perm. Stat
					-	Г	3	***	
	-			_	-	Г			
		Reci	ord Count :	3		Page	1 of 1	***	
			Name Ira Povitz			t Institute All University			
-	·		Karen Li			laster University			-
	l		lindsay m	cdonald	Que	en's University			

6. For each participant, use the is button to open the lookup box in the **Permission** column and select the appropriate role:

	Name / Inst	itution		User Stat	Permission	Appl.	Cat.	Perm. Stat	F
V	lindsay mo	donald		4			***		1
				<u> </u>	• • •		***		ľ
		Code 1	Description Aplicant/Principal Investigator				***		1
		2	Research Supervisor				***		1
		3 1 4	Reviewer Co-Principal Investigator				***		1
			Co-Applicant			Г	***		l
		6	Additional Author Financial Officer				***		l.
		9	Authorized Official						1

7. Click the checkbox in the **Appl.** column to activate the lookup box in the **Cat.** column (it will change from grey to orange):

	Name / Institution		User Stat	Permission	Appl.	Cat.	Perm. Stat
•	lindsay mcdonald	-	M	5 . Co-Applicant	6		
		-					

- 8. Use the <u>use</u> button to open the lookup box in the **Cat.** column and assign access permissions for each section of your application to the project team member.
  - **Read** access means an applicant can view the content of that section but cannot make any changes to it.
  - Write access means they are able to edit content in that section.
  - NA means they will have no access to the content in that section.



#### APPENDIX B: ASSIGN CO-APPLICANTS ACCESS TO YOUR APPLICATION

Section	Category	Date: Jul-15-09	
User Nar	me		
Project	Joe Smith's test Research	Grants application	This applicant has
Section	Section Description	Access	permission to edit (Write)
GEN	Background	Read C Write C NA	the Certificates section,
BUS	Applicant Info	Read C Write C NA	and permission to Read
CERT	Certificates	C Read OVINE C NA	the other sections but
SUM	Lay Summary		make no changes to them
ABS	Abstract	Read ○ Write ○ NA	
PROP	Proposal	C Read C Write C NA	
L	-	√ OK X Close	1

# Application content within each section

Section	Page
Background	<ul> <li>Applicant contact information</li> <li>Project information</li> <li>Participants (Co-Applicants, Additional Authors, etc.)</li> </ul>
Applicant info	<ul> <li>Principal Investigator CV</li> <li>Stage of career development (optional)</li> <li>Biographical information (optional)</li> </ul>
Certificates	<ul> <li>Biohazard/Biosafety</li> <li>Animal care</li> <li>Ethics</li> <li>Human embryonic stem cells</li> </ul>
Public summary	<ul> <li>Project summary</li> <li>Previous research</li> <li>Project description</li> <li>Future impact</li> <li>Survivor/Caregiver engagement</li> </ul>
Abstract	<ul> <li>Scientific abstract</li> <li>Keywords/technical terms</li> <li>Impact statement</li> </ul>
Proposal	<ul> <li>Abstract changes</li> <li>Table of Contents (optional)</li> <li>Proposal</li> <li>Research team contributions</li> <li>Tables, Graphs, Charts and Associated Legends</li> <li>List of References</li> <li>Appendices (Optional)</li> <li>Disclosure of Commercial of Conflict of Interest related to this Application</li> </ul>
Budget	Budget requests     Budget summary
Other funding	Summary of other funding applied for and received for PI and co- PI's
Panel	Panel Recommendation



	•	Reviewer Recommendation Reviewer Exclusions
Tracking	Research tracking information	
Release	Release         • For completion by PI only	

9. Click the checkbox in the Perm. Stat column to enable access:

	Name / Institution	User Stat	Permission	Appl.	Cat.	Perm. Stat		
	Christian Nordin	•	5 . Co-Applicant	4				
IMPORTANT! Ensure the Perm. Stat. box is checked								

• Alternatively, **uncheck this box to remove a participant's access** to your application.

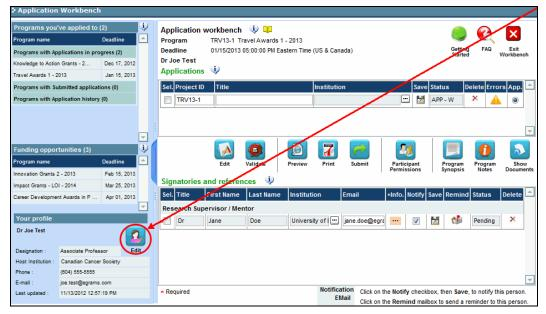
10. Click **OK** to save your entries.

Your colleagues will now be able to see and access your application when they log in to EGrAMS. Their access will be limited to the permissions and rights you have assigned to them.



# **APPENDIX C: Update your profile**

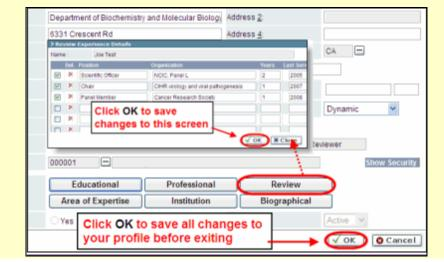
 To access your profile for updating, from the Application workbench, click the button.



- 2. Make any changes required consult the definitions of all data fields for assistance.
- 3. Click **OK** at the bottom right corner of the screen to save your changes

#### Troubleshooting tip: saving changes to Additional Details screens

If you are updating the information contained in the Additional Details screens (e.g. Educational, Professional, Review, etc.), you must save the changes by clicking **OK** on both the Additional Details screen and then again on the main user profile page. If you click OK on the former but not the latter, your changes will be lost.





#### Interpreting the data fields

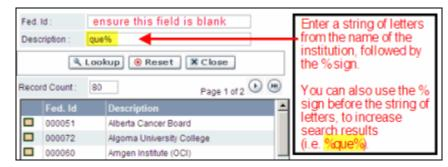
Login Name: Use your first initial and last name. If the system indicates this username already exists, try adding your middle initial or a number, i.e. JASmith or JSmith2

**Display Name:** This field will be auto-populated using the first initial from the **First Name** field and whatever you have entered in the **Last Name** field. However, you can change it if you wish.

Institution: Click on the institution, and select the name of your current research institution.

\*\* If you do not see your institution listed in the dialogue box, contact <a href="mailto:egrams@cancer.ca">egrams@cancer.ca</a>. Include "EGrAMS institution set-up" in the subject line.

To search for your institution: use the % sign as a wildcard in the Description field:



**Department:** Use this line to indicate your department or faculty/division (e.g. "Dept. of Immunology" or "Faculty of Nursing" where there is no department).

- Address Line 1-4: Use these lines to indicate your street address. Indicate your campus, building, floor/room number, centre or laboratory as appropriate.
- **Country:** Click on the <u>button</u> for a list of country codes.
- City: Enter your city.

**Province:** Click on the is button for a list of province codes.

- Postal Code: Enter your entire postal code in the first box.
- Menu Style:This category defaults to the "Dynamic" style. If you wish to change how<br/>EGrAMS displays menus along the top of your screen, you can change<br/>this field to "Drop Down List".
- **Designation:** This field is mandatory.

**Role:** Click on the <u>u</u> button, and select your role within the EGrAMS system:

- Grantee is a person applying for funding.
- **Reviewer** is a panel member who evaluates applications and awards funding.
- Grantee/Reviewer is a person who occupies both descriptions.



Show Security: Click on this button to expand the form, and add at least one security **question** in the event you forget your password.

To add a security question, click on the <u>button</u> and choose from a list of questions, then enter your answer in the corresponding **security answer** field below.

Once completed, you can click the **Hide Security** button to display the Additional Info buttons below.

Host Institution :		Hide Security				
Security Question 1 :						
*Security Answer 1 :	Security Answer 1 :					
Security Question 2 :	rity Question 2 :					
Security Answer 2 :						
Additional Info. : Educat	onal Professional	Review				
Area of E	pertise Institution	Biographical				



